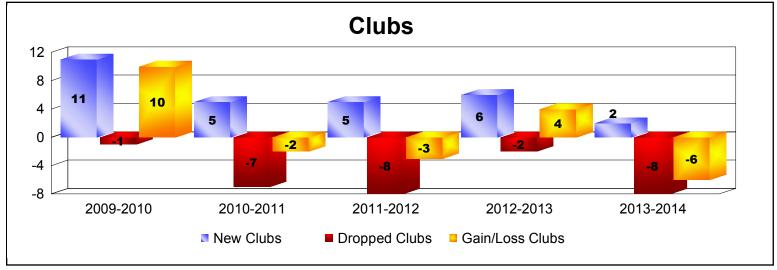
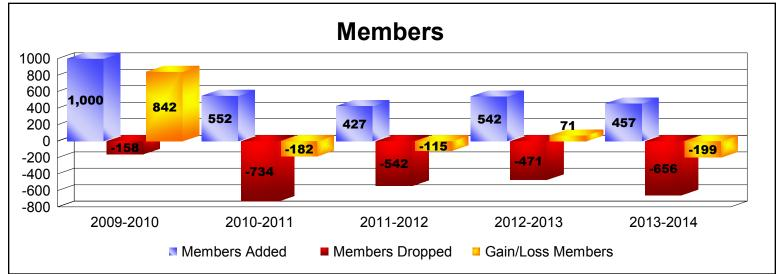
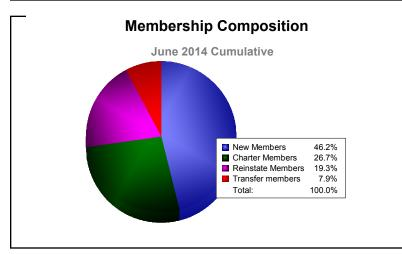
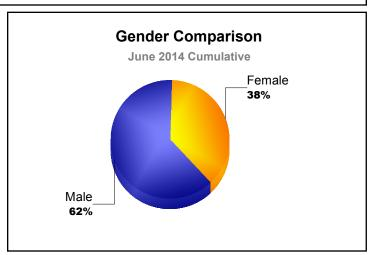
District 321B1 As of June 2014 Cumulative

Year	New Clubs	Dropped Clubs	Gain/ Loss Clubs	New Members	Charter Members	Reinstate Members	Transfer Members	Total Member Added	Total Members Dropped	Gain/ Loss Members
2009-2010	11	-1	10	686	288	20	6	1000	-158	842
2010-2011	5	-7	-2	346	122	81	3	552	-734	-182
2011-2012	5	-8	-3	276	112	36	3	427	-542	-115
2012-2013	6	-2	4	322	141	65	14	542	-471	71
2013-2014	2	-8	-6	211	122	88	36	457	-656	-199
Average	6	-5	1	368	157	58	12	596	-512	83









MBR0065 Page 1 of 1 9/2/2014 12:30:22PM